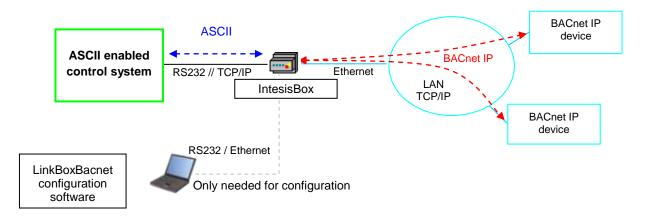


Gateway for integration of BACnet IP devices into ASCII enabled control systems.

Integrate Daikin VRV Air Conditioners into your ASCII enabled control system (AMX, Crestron, Extron, LiteTouch...) "talking" simple ASCII messages.



Points in BACnet can be read/written from an ASCII enabled control system using simple text messages. IntesisBox is a BACnet IP client device allowing read/write points of other BACnet IP device(s) connected to a BACnet network, and offering these point's values through its ASCII interface. ASCII interface of IntesisBox uses serial RS232 (baud rate configurable) or TCP/IP communication. For this application Daikin VRV system must be equipped with Daikin BACnet gateway DMS502B51.

BACnet interface of IntesisBox supports reading of other BACnet devices by continuous polling or by subscription requests (COV). All the updated readings are maintained in IntesisBox's memory ready to be served to the ASCII system when requested.

IntesisBox can be configured to notify to the ASCII system whatever change of value detected for a point by means of spontaneous messages sent through the ASCII interface. This is configurable individually per point (no need of continuous polling by the ASCII control system).

The configuration of the IntesisBox is done with *LinkBoxBacnet*, a friendly software configuration tool for Windows<sup>®</sup> supplied along with IntesisBox with no additional cost. With the installation of LinkBoxBacnet, a Demo project for integration an ASCII system is also installed, using this demo project makes the engineering needed for this integration easy and quick.

TRADEMARKS: All trademarks and trademarks used in this document are acknowledged to be the copyright of their respective holders

The information in this document may change without preadvise.

© Intesis Software S.L. - All rights reserved



### IntesisBox capacity

Element	Max. (Basic version)	Max. (Extended version)	Notes
Type of BACnet devices			Only those supporting <i>BACnet ASHRAE</i> 135 – 2001 Annex J - BACnet/IP protocol, commonly referred as BACnet/IP.
BACnet points supported	500	4000	Maximum number of points that can be defined into IntesisBox.
BACnet IP devices supported	64	64	Maximum number of different BACnet IP devices that can be defined into IntesisBox (to read/write points into them).

There are two different models of *IntesisBox<sup>®</sup> ASCII Server - BACnet/IP Client* with different capacity each of them:

- Basic version with capacity of 500 points and 64 BACnet/IP devices. *Ref.: IBOX-ASCII-BAC-A*
- Extended version with capacity of 4000 points and 64 BACnet/IP devices. *Ref.: IBOX-ASCII-BAC-B*

TRADEMARKS: All trademarks and tradenames used in this document are acknowledged to be the copyright of their respective holders. The information in this document may change without preadvise.

© Intesis Software S.L. - All rights reserved

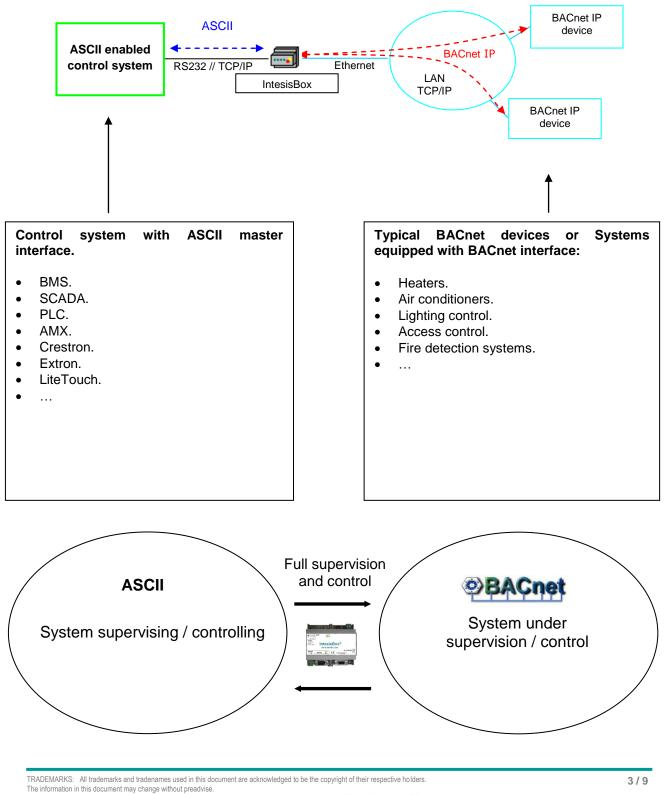


URL http://www.intesis.com email info@intesis.com tel +34 938047134

### Sample applications

#### Integration of any BACnet device or system into ASCII enabled control systems.

IntesisBox sends and receives text messages (ASCII characters) with a predefined format (see below specifications of this format), the system monitoring / controlling connected to the RS232 port of IntesisBox must be programmed to read and write those messages in the required format.



© Intesis Software S.L. - All rights reserved

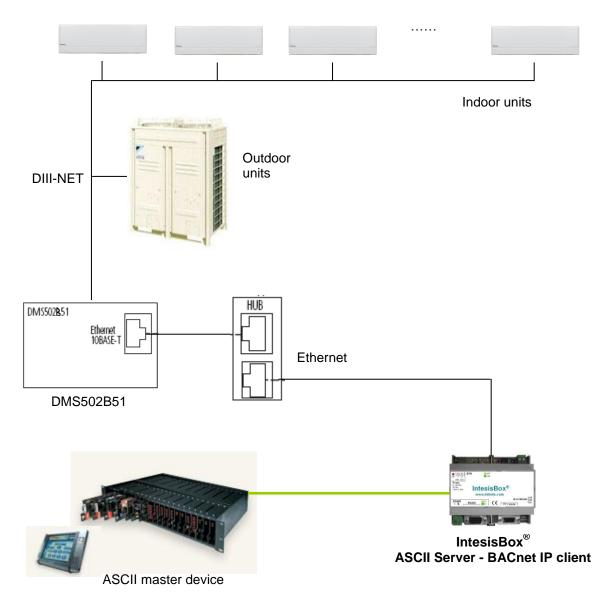
### **Typical application**

Integration of Daikin VRV Air Conditioning system into ASCII enabled control systems (AMX, Crestron, LiteTouch...).

For this application, Daikin VRV Air Conditioning system must be equipped with Daikin BACnet gateway (model DMS502B51), this Daikin gateway is normally commissioned by Daikin technical personnel, contact your nearest Daikin distributor for details.

In the technical documentation of IntesisBox supplied with the device, extended details on how to configure IntesisBox for this application is provided.

Intesis Software provides sample projects for IntesisBox with specific configuration to integrate Daikin VRV system, with these sample projects the configuration and commissioning of IntesisBox for this application becomes easy and quick, almost plug & play.



TRADEMARKS: All trademarks and tradenames used in this document are acknowledged to be the copyright of their respective holders.

The information in this document may change without preadvise.

© Intesis Software S.L. - All rights reserved





URL http://www.intesis.com email info@intesis.com tel +34 938047134

### ASCII interface of IntesisBox

Type of communication supported

- Serial RS232 (DB9 male connector, DTE).
  - Baud rate configurable from 1200 to 57600 bps.
  - 8 data bits, no parity, 1 stop bit.
- Ethernet TCP/IP (RJ 45 connector).

### Data Format

All ASCII messages are always of fix format and associated to point's internal addresses, not matter the parameters of the external point associated.

This means that there is no need to change the ASCII control system messages used whenever the BACnet configuration changes. When this happens just change the configuration of the gateway and that's all, the ASCII control system programming remains exactly the same.

Message to read a point's value: >Daaaa?\r

*aaaa* is a 4 digits number indicating the internal point's address inside IntesisBox. *Ir* means carriage return character (HEX 0D, DEC 13).

Message to write a point's value: >Daaaa=vv\r

aaaa is a 4 digits number indicating the internal point's address inside IntesisBox.
vv is the desired value for the point (it can be just integer or fractional, decimal point is used to separate integer and fractional parts if the number is fractional).
vr means carriage return character (HEX 0D, DEC 13).

Message informing about a point's value: >Daaaa=vv\r

aaaa is a 4 digits number indicating the internal point's address inside IntesisBox.
vv is the actual value of the point (it can be just integer or fractional, decimal point is used to separate integer and fractional parts if the number is fractional).
vr means carriage return character (HEX 0D, DEC 13).

This type of message is sent spontaneously by IntesisBox when receiving a change from BACnet, or sent in response to a previous poll of the point.

Messages to indicate erroneous actions:

>E01\r Is returned when trying to read a point not configured in IntesisBox.>E02\r Is returned when trying to write a point not permitted to be written.

Examples:

>D0001?\r Message sent to IntesisBox to read value of point 1.
>D0001=23.5\r Message sent by IntesisBox to inform about the actual value of point 1 (value=23.5).
>D0001=24.5\r Message sent to IntesisBox to write a value of point 1 (value=24.5).

#### **Acknowledgment**

IntesisBox can be configured to respond with an ACK message after executing a successful write request (ACK message is  $>OK\r$ )

TRADEMARKS: All trademarks and tradenames used in this document are acknowledged to be the copyright of their respective holders The information in this document may change without preadvise.

© Intesis Software S.L. - All rights reserved



### **BACnet IP interface of IntesisBox**

#### **Specifications**

BACnet Conformance Class Supported: Class 3 Data Link Layer Option: BACnet IP, (Annex J)

Segmented Requests/Responses Not Supported

BACnet Standard Application Services Supported and more details are explained in BACnet IP Server KNX PICS (protocol implementation conformance statement) http://www.intesis.com/pdf/IntesisBox\_ASCII\_Server\_Bacnet\_IP\_Client\_PICS.pdf

#### BACnet Standard Object Types Supported

Object Type	Property	Description
Analog Input	Present Value	Analog signal. i.e. Ambient temperature.
Analog Output	Present Value	Analog signal.
Analog Value	Present Value	Analog signal. i.e. Temperature set point value.
Binary Input	Present Value	Digital signal. i.e. ON/OFF status.
Binary Output	Present Value	Digital signal. i.e. ON/OFF command.
Binary Value	Present Value	Digital signal. i.e. ON/OFF status/command.
Multistate Input	Present Value	Multistate signal. i.e. Working mode status.
Multistate Output	Present Value	Multistate signal.
Multistate Value	Present Value	Multistate signal. i.e. Working mode command.

TRADEMARKS: All trademarks and tradenames used in this document are acknowledged to be the copyright of their respective holders.

The information in this document may change without preadvise.

© Intesis Software S.L. - All rights reserved



URL http://www.intesis.com email info@intesis.com tel +34 938047134

## **Configuration tool**

	Dev	Object Type	Property	Signal	Object instance	Add	B/W	A/D	Spontaneous	Active
1	1	999-Communication Er	-	Communication Error	-	1	0-R	1-Dig	1-Spon	1-Yes
2	1	4-Binary Output	85-Present Value	1-StartStopCommand_000	1	2	1-W	1-Dig	1-Spon	1-Yes
3	1	3-Binary Input	85-Present Value	2-StartStopStatus_000	2	3	0-R	1-Dig	1-Spon	1-Yes
4	1	3-Binary Input	85-Present Value	3-Alarm_000	3	4	0-R	1-Dig	1-Spon	1-Yes
5	1	13-Multistate Input	85-Present Value	4-MalfunctionCode_000	4	5	0-R	0-Ana	1-Spon	1-Yes
6	1	14-Multistate Output	85-Present Value	5-AirConModeCommand_000	5	6	1-W	0-Ana	1-Spon	1-Yes
7	1	13-Multistate Input	85-Present Value	6-AirConModeStatus_000	6	7	0-R	0-Ana	1-Spon	1-Yes
8	1	14-Multistate Output	85-Present Value	7-AirFlowRateCommand_000	7	8	1-W	0-Ana	1-Spon	1-Yes
9	1	13-Multistate Input	85-Present Value	8-AirFlowRateStatus_000	8	9	0-R	0-Ana	1-Spon	1-Yes
10	1	0-Analog Input	85-Present Value	9-RoomTemp_000	9	10	0-R	0-Ana	1-Spon	1-Yes
11	1	2-Analog Value	85-Present Value	10-TempAdjust_000	10	11	2-R/W	0-Ana	1-Spon	1-Yes
12	1	3-Binary Input	85-Present Value	11-FilterSign_000	11	12	0-R	1-Dig	1-Spon	1-Yes
13	1	5-Binary Value	85-Present Value	12-FilterSignReset_000	12	13	2-R/W	1-Dig	1-Spon	1-Yes
14	1	5-Binary Value	85-Present Value	13-RemoteControlStart_000	13	14	2-R/W	1-Dig	1-Spon	1-Yes
15	1	5-Binary Value	85-Present Value	14-RemoteControlAirConModeSet_000	14	15	2-R/W	1-Dig	1-Spon	1-Yes
16	1	5-Binary Value	85-Present Value	16-RemoteControlTempAdjust_000	16	16	2-R/W	1-Dig	1-Spon	1-Yes
17	1	3-Binary Input	85-Present Value	20-CommunicationStatus_000	20	17	0-R	1-Dig	1-Spon	1-Yes
18	1	2-Analog Value	85-Present Value	22-AirDirectionCommand_000	22	18	2-R/W	0-Ana	1-Spon	1-Yes
19	1	0-Analog Input	85-Present Value	23-AirDirectionStatus_000	23	19	0-R	0-Ana	1-Spon	1-Yes
20		4-Binary Output	85-Present Value	24-ForcedThermoOFFCommand_000	24	20	1-W	1-Dig	1-Spon	1-Yes
21	1	3-Binary Input	85-Present Value	25-ForcedThermoDEEStatus_000	25	21	0-B	1-Dia	1-Spon	1-Yes

TRADEMARKS: All trademarks and tradenames used in this document are acknowledged to be the copyright of their respective holders. The information in this document may change without preadvise.

© Intesis Software S.L. - All rights reserved

IntesisBox is a registered trademark of Intesis Software SL



URL http://www.intesis.com email tel +34 938047134

### Mechanical & Electrical characteristics



Enclosure	Plastic, type PC (UL 94 V-0). Dimensions: 107mm x 105mm x 58mm.		
Color	Light Grey. RAL 7035.		
Power	9 to 30Vdc +/-10% 1.4W.		
	24Vac +/-10% 1.4VA.		
	Plug-in terminal bloc for power connection (2 poles).		
Mounting	Wall.		
	DIN rail EN60715 TH35.		
ASCII port	1 x Serial RS232 (DB9 male DTE).		
Ethernet port <sup>3</sup>	1 x Ethernet 10BT RJ45.		
LED indicators	1 x Power.		
	2 x Serial port (ASCII) activity (Tx, Rx).		
	2 x Ethernet port link and activity (LNK, ACT).		
Console port <sup>2</sup>	RS232. DB9 female connector (DCE).		
Configuration	Via console port. <sup>1</sup>		
Firmware	Allows upgrades via console port.		
Operational temperature	0°C to +70°C		
Operational humidity	5% to 95%, non condensing		
Protection	IP20 (IEC60529).		
RoHS conformity	Compliant with RoHS directive (2002/95/CE).		
Certifications	CE conformity to EMC directive (2004/108/EC) and Low-voltage directive (2006/95/EC)		
	EN 61000-6-2; EN 61000-6-3; EN 60950-1; EN 50491-3		

<sup>1</sup> Standard cable DB9male-DB9female 1,8 meters long is supplied with the device for connection to a PC COM port for configuring and monitoring the device. The configuration software, compatible with Windows<sup>®</sup> operating systems, is also supplied.

<sup>2</sup> Along with the device it is also supplied a standard DB9 male - DB9 female 1.8 m. cable for configuring and monitoring the device using a PC via serial COM port. The configuration software LinkBoxEIB, compatible with MS Windows<sup>®</sup> operating systems, is also supplied with the device.

<sup>3</sup> For Console connection and ASCII TCP connection.

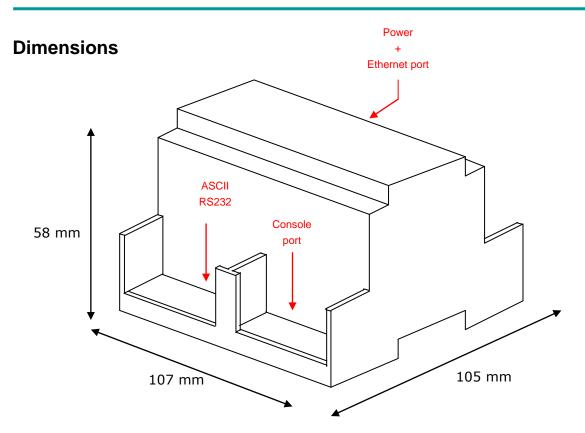
TRADEMARKS: All trademarks and tradenames used in this document are acknowledged to be the copyright of their respective holders. The information in this document may change without preadvise.

© Intesis Software S.L. - All rights reserved

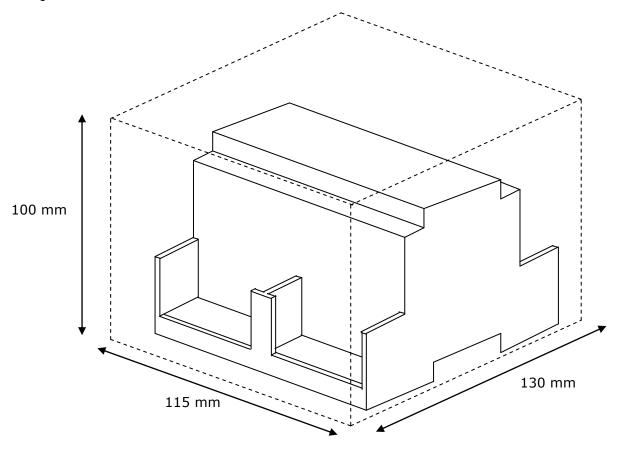




# IntesisBox<sup>®</sup> ASCII Server - BACnet/IP Client datasheet v10 r16 eng



Recommended available space for its installation into a cabinet (wall or DIN rail mounting), with space enough for external connections



TRADEMARKS: All trademarks and tradenames used in this document are acknowledged to be the copyright of their respective holders. The information in this document may change without preadvise.

© Intesis Software S.L. - All rights reserved



URL http://www.intesis.com tel +34 938047134